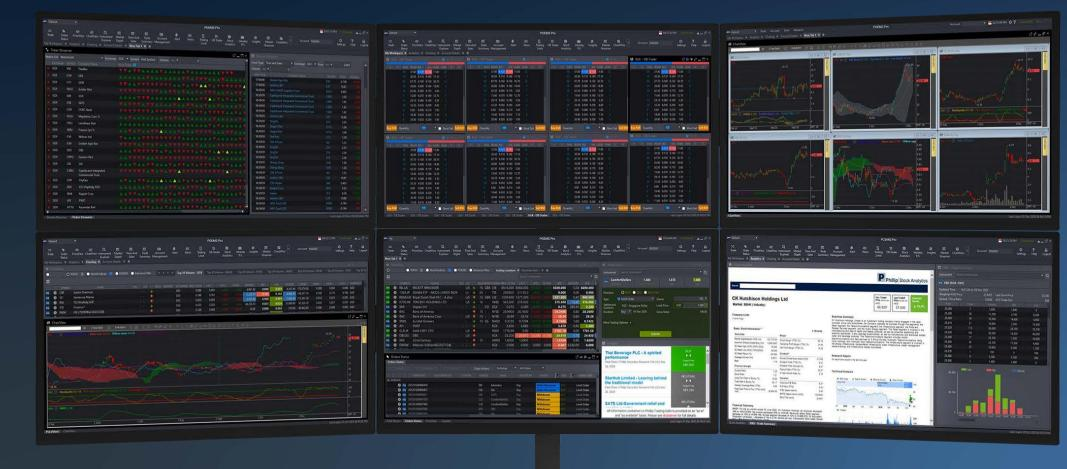
# **POEMS Global My** Designed by Traders, for Traders



### USER GUIDE V3/2021

# CONTENTS

### **OVERVIEW**

2

### **HOW TO TRADE**

Trade Ticket	3
Submitting a Trade	4
Order Types Order	5
Status Trade	6
Settings	7

### HOW TO MONITOR THE MARKET

Price View and Watchlists	9
Chart View	10
Market Depth	12
Time and Sales	12
Trade Summary	13
News and Stock Analytics	14
Alerts	<i>15</i>
Market Streamer	16
Insights	17

### HOW TO MANAGE YOUR ACCOUNT

Account Management	19
Intraday Profit/Loss	20
Trading Limit	20

### HOW TO CUSTOMISE THE PLATFORM

Workspaces and Tabs	19
Windows and Multi-screens	20
Settings	22
Themes & Languages	23
Keyboard Shortcuts	24

Note: This document is restricted for use. Circulation and reproduction is strictly prohibited unless otherwise consented by Phillip Securities Pte Ltd (PSPL)'s authorised personnel.

# **OVERVIEW** Main Navigation Toolbar

Access all POEMS Global MY 2 features and tools, edit workspaces and set preferences

Default		▼ KLCI:		v	<b>61:</b> 000.00E	<b>Val:</b> 986.6					POEM	S Global M	Ϋ́		
⊃⊄ Trade	⊙ PriceView	Order Status	ChartView	Q Instrument Explorer	ा Market Depth			E Account Management	🌲 Alert	INEWS	Stock Analytics	Intraday P/L	💷 Bursa News	없 General Info	Payment
	6	0			6	Ø	b	8	6		•	0	0	0	0

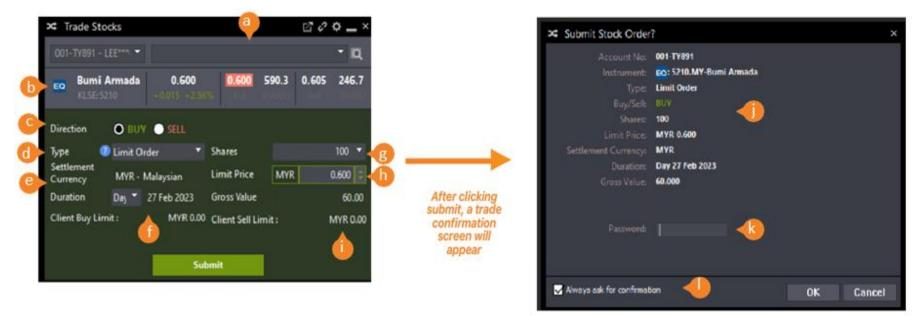
- a. Open the trade ticket to place buy/sell orders
- b. View price data for all counters on Top 30 lists or Watchlists
- c. View the real time status of all types of orders carried out on the same trading day or past orders
- d. Open single or multiple charts in a single window
- e. Search for any counter from all available markets and add to a watchlist, place a trade, etc.
- f. View volume of trades at available buy/sell prices in the market
- g. View time and sales data of specific counters
- h. View stock movement in terms of volume traded at various price levels
- Review your account and other related information

- j. Set Price Alerts according to your defined criteria
- k. Get real-time market news or search for counter-specific news updates
- I. Get insights to listed companies' fundamental, valuations and operating performance
- m. View your realized/unrealized trades for the current trading day
- n. Get real-time market news from Bursa
- o. General Info for the stock
- p. Make Payment via FPX

### **HOW TO TRADE**

Trade Ticket | Submitting a Trade | Order Types | Order Status | Trade Settings

## Trade Ticket



- a) Search for any counter by name or code
- b) Counter details
- c) Order Direction; Buy, Sell
- d) Order Type; Limit, Market, Stop Limit
- e) Settlement Currency of current order
- f) Order Duration (GTD up to 30 days)
- g) Quantity of share

- h) Set price
- i) Gross value based on price and quantity
- ) Order details
- k) Enter password to confirm (You can disable this in settings)
- I) Option to not showing the confirmation screen again

# HOW TO TRADE Trade Ticket | Submitting a Trade | Order Types | Order Status | Trade Settings

O Price

Pro

0

EQ 👔

EQ 🕖

EQ 👔

EQ 🕖

EQ

CFD 🕖

CFD

EQ 🕖

EQ 👔

0 0

# Submitting a Trade

### 10 Ways to <u>Submit a Trade</u>

**1.** Double-click on a counter to open a new Trade Ticket or click once if Trade Ticket is opened and linked

2. Right-Click on counter and click Trade

**3.** Drag any counter from Price View/Instrument Explorer into an open Trade Ticket.

**4.** Search for any counter with the search bar on the Trade Ticket to bring up the counter details



٩١	/iew													
	•	TOP30	≣	World Indices	?	O POE	MS 🔵 A	dvance Fil	ter	H 4	► • FI	Favourite	es × Hoto	rNot 🗙
												hent		
						(CHAN(	PREV CLOSE		CHG	%CHG	BVOL(K)	BID	ASK	SVOL(K)
	FBT	First	Trust	Amex Biotechnology	✦	AMEX	157.4500	157.2600			0.60	154.4700	160 0200	0.60
	C6L	SIA			4	SGX	9.780	9.840			4.80	9.840	9.850	9.80
	9099	THA	IAGR	O ENERGY PUBLIC C		SET	3.12	3.12	0.00	0.000	0.00	0.00	0.00	0.00
	AMZN	Ama	zon.c	om Inc.	4	NASD	2002.3800	2012.7100			0.10	2015.5100	2017.9800	0.10
	WMI.SG	Wilm	nar In	tl	4	SGX	3.170	3.180			22.60	3.170	3.180	309.70
	600	H <sub>1</sub> "	2	T 1 00V	-	cov	0.210	0.000	0.000	0.000	0.00	0.000	0.000	0.00
	ASX.OI	A		Trade SGX			6316				0.00	6285	6288	0.00
	BAL.AU	BE	1	Open Chart SGX			10.340	10.800			0.23	10.790	10.810	0.07
	0044	н	3	Set Price Alert			68.900	69.000			12.00	68.950	69.000	1.20
	BTWZ	H					0.500	0.000	0.000	0.000	0.00	0.000	0.000	0.00
	7267	H	1000	Time And Sales			3256.0	3232.0			0.00	0.000	0.000	0.00
			-	Trade Summary										
			1	Stock Analytics										
			1	Market Depth			🛃 Mark	et Depth	- SGX				ľ.	_ 🗆 ×
				Add To Watchlist			Instrume	nt						- Q
			1	Remove From Watch	nlist									
						_	EQ SGX	[SGX : S6	B]					
							BVC	L	В.			SELL	SVOL	<u>^</u>
								22,700		7.110		6 7.120		2,700
								29,200		7.100		7.130	(	56,200
								13,900		7.090		7.140	4	42,400
								3,300		7.080		7.150		29,300
								10,500		7.070		7.160		46,900
								700		7.020		7.170		1,300
								3,000		7.000		7.180		6,500
								2,000		6.990		7.190	1	14,500
								17,200		6.980		7.200		19,400

40 000

5.000

8.100

1,100

3.500

1,500

3.100

6.970

6.960

6.950 6.930

6.920

6.910

6.900

7.220

7.230

7.250

7.260

7.300

7.320

14,900

17,000

6,500

500

100

42,600

42.900

**5.** Double-click on the **BVOL**, **BID,ASK** or **SVOL** price of the counter to open a new Trade Ticket with the selected price/quantity or click once if a Trade Ticket is already opened

### 6. Trade from Order Status

Right-click on counter in Order Status and click Trade to open new Trade Ticket

#### 7. Trade from Time and Sales

Double-click the price in the prices column of the counter to open a new Trade Ticket with the selected price

#### 8. Trade from Market Depth

Double-click on the **BUY** or **SELL** price of the counter to open a new Trade Ticket with the selected price

#### 9. Trade from Trade Summary

Double-click on the price in the prices column of the counter to open a new Trade Ticket with the selected price

**10. Trade through OB Trader** See next page.

### **HOW TO TRADE**

Trade Ticket | Submitting a Trade | Order Types | Order Status | Trade Settings

ORDER TYPE	DEFINITION	EXCHANGES
Limit	A Limit Order is an order to buy or sell a stock at a specific price or lower / higher. A Buy Limit Order can only be executed at the limit price or lower, and a Sell Limit Order can only be executed at the limit price or higher. A Limit Order can only be filled if the stock's market price reaches the limit price. While limit orders do not guarantee execution, they help ensure that an investor does not pay more than a pre-determined price for a stock.	ALL Exchanges
Stop Limit	A Stop Limit order is an order to buy or sell a stock once the price of the stock reaches a specified price, known as the Trigger Price. Once the trigger price is reached, a Stop Limit order becomes a limit order that will be executed at a specified price (or better). For Stop Limit GTD orders, the stop leg is GTD order while the triggered limit order is DAY order. Once an order is triggered, it will be expired by end of day if it is not fully done.	KLSE
Market	A Market Order is an order placement with a defined quantity but without a price. It will be traded at the best price currently available in the market.	KLSE

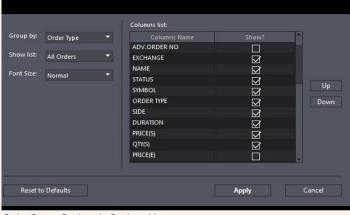
### **HOW TO TRADE** Trade Ticket | Submitting a Trade | Order Types | **Order Status** | Trade Settings

**Order Status** 

<b>•</b> 0	Orders Statu	ıs														☑ ♠ ✿ _ □ >
Orde	ers Status		D		<b>C d</b>	<b>e</b>										
	Amend	Withdra	w	Order Hi	story Order Type 👻 Working	Orders		(	h							
		ORDER NO	CLORDID	SYMBOL		SIDE	V STATUS	ORDER TYPE	DURATION	PRICE(S)	QTY(S)	PRICE(E)	QTY(E)	QTY(REM)	TRIGGERPRICE	ORDER TIME
🖃 St	top Limit Ore	der(5)														
	🕖 EQ	O9611907180000221		AMBO	Ambow Education - ADR		New Order	Stop Limit Orde	r Day	6.3400		0.000	0		6.4000	18 Jul 2019 09:45 AM
	① EQ     ③	190718005393848		S68	SGX		Order Received	Stop Limit Orde	r Day	8.020	100	0.000	0	100	8.020	18 Jul 2019 09:43 AM
	EQ	190718005393782		S58	SATS		Order Received	Stop Limit Orde	r Day	5.350	100	0.000	0	100	5.340	18 Jul 2019 09:42 AM
	EQ     EQ	190718005393093		BN4	Keppel Corp		Order Received	Stop Limit Orde	r Day	6.640	100	0.000	0	100	6.650	18 Jul 2019 09:29 AM
	EQ     EQ	190718005393091		BN4	Keppel Corp		Order Received	Stop Limit Orde	r Day	6.640	100	0.000	0	100	6.650	18 Jul 2019 09:29 AM
🗐 Lii	mit Order(1)	6)														-
	O CED	248199		DBS.SG	DBS		Order Received	Limit Order	Day	26.270	100	0.000	0	100	0.000	18 Jul 2019 09:44 AM
	🕖 EQ	294792		601111	Air China Ltd		Order Received	Limit Order	Day	9.070	100	0.000	0	100	0.000	18 Jul 2019 09:44 AM
	Ø EQ	190718005393824		A68U	Ascott Reit	BUY	Order Received	Limit Order	Day	1.290	400	0.000		400	0.000	18 Jul 2019 09:43 AM
	Ø EQ     Ø	294773		JD	JD.com		Order Received	Limit Order	Day	30.7000	4	0.0000	0	4	0.0000	18 Jul 2019 09:42 AM
	🕖 CED	248095		UOB.SG	UOB		Order Received	Limit Order	Day	26.560	100	0.000	0	100	0.000	18 Jul 2019 09:28 AM
	EQ     EQ	294314		8290	Ahsay Backup Software Development		Order Received	Limit Order	Day	0.049	10,000	0.000	0	10,000	0.000	18 Jul 2019 09:00 AM
		246450		DBS.SG	DBS		Order Received	Limit Order	Day	26.260	100	0.000	0	100	0.000	17 Jul 2019 05:08 PM
	EQ     EQ	288598		FNMA	Fannie Mae		Order Received	Limit Order	Day	2.0000	100	0.0000	0	100	0.0000	17 Jul 2019 04:06 PM
		288593		FNMA	Fannie Mae		Order Received	Limit Order	Day	2.0000	100	0.0000	0	100	0.0000	17 Jul 2019 04:05 PM

#### a. Amend orders

- b. Withdraw selected orders
- c. View order history of up to 7 days
- **d.** Filter orders by Exchange, Product Type, Order Type or Symbol
- e. Choose to display all orders or by order status
- f. Search Orders by counter name or symbol
- g. Click to show/hide different filter groups
- h. Click and hold to rearrange columns



Order Status Settings in Settings Menu

### Order Status General Settings

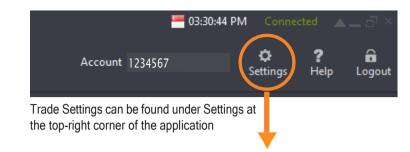
Group by - Set default grouping by: Exchange, Product Type, Order Type or Symbol Show list - Set default order types by different order status Font size - Set default font size: Normal, Medium or Large Columns list - Set default column

arrangement and attributes

### **HOW TO TRADE**

Trade Ticket | Submitting a Trade | Order Types | Order Status | Trade Settings

# **Trade Settings**



frade	Trading Limit Confirmation					
Order Status		Equities	CFC	<u>,</u>		
/atchlist	Enable Trading	YES	YES			
	Trade Ticket Price Input Display	YES	YES			
ert	Max Buy Qty	1000000	1000000			
splay	Max Sell Qty	1000000	1000000			
yboard Shortcuts	Default Qty For SEHK	1200	10000			
	Default Days For GTD	28	28			
			_			
	Enter password to confirm changes*					

### **Trading Limit Settings**

Settings	Default	Meaning
Enable Trading	Yes	If Changed to "no", a popup window will pop when user click submit in the trade ticket. The message will say "Trading is disabled, please enable it in setting."
Trade Ticket Price Input display	Yes	If Changed to "no", the shares and Limit price on the trade ticket will not display. User can choose to key in the price.
Max Buy Qty	1,000,000	Maximum of shares allowed on the Buy trade ticket.
Max Sell Qty	1,000,000	Maximum of shares allowed on the Sell trade ticket.
Default Settlement Currency	SGD	The chosen settlement currency in the trade ticket will be populated in the trade ticket.
Default Days for GTD	5	The number of days for GTD.
Default Qty for SGX, KLSE, NASD, NYSE, AMEX, SEHK, SSE, SET	1	This is the default display quantity for the exchange. Please choose exchange from dropdown. If quantity is less than minimum lot size of the counter, the minimum lot size will show.

### HOW TO TRADE Trade Ticket | Submitting a Trade | Order Types | Order Status | Trade Settings

# Trade Settings (Confirmation)

Settings		×
Trade	Trading Limit Confirmation	
Order Status Watchlist	Display confirmation page when submitting order	
Alert	Ask User Password (Applies to submit, amend and withdraw order)	
Display	<ul> <li>Display confirmation page when withdrawing order</li> <li>Display order acknowledgement when order is successfully submitted</li> </ul>	
	Close Trade window upon order submission Enter password to confirm changes*	
	*Trading Limit settings on POEMS Pro do Reset to Defaults not affect POEMS RMS settings. Apply Cancel	

### **Confirmation Settings**

a. When **unchecked**, confirmation page will not be displayed during order submission

**b.** When **unchecked**, no password input order confirmation would be required

c. When **unchecked**, no confirmation page will be displayed when withdrawing order

**d.** When **unchecked**, no order acknowledgement will be displayed when order is submitted successfully

e. When **unchecked**, Trade Ticket window will remain open after order submission

Price View and Watchlists | Chart View | Market Depth | Time and Sales | Trade Summary | News and Stock Analytics | Alerts | Market Streamer | Insights

# **Price View and Watchlists**

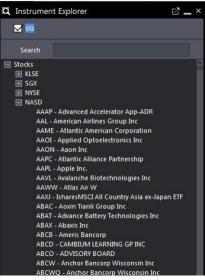
View real-time price data for all counters on Top 30 lists or Watchlists

0	Price	View													Ľ AA }	× _ 🗆
0	Pro	<u>о</u> т	DP30 🔡	World Indices		O POE	ems i 🔘 /	Advance Fil	ter			Favourites	× Hot or	Not ×		iters ×
==												nent	e			- 1
					T	(CHAN(	REV CLOS	E LAST		%CHG	BVOL(K	BID	ASK			
EQ	0	FBT	First Trust	t Amex Biothnolog	n 🕂	AMEX	157.4500	157.2600		-0.1	0.60	154.4700	160.0200	0.60	78.17	157.0100
EQ	0	C6L	SIA	С	-	SGX	9.780	9.840		d	4.80	9.840	9.850	9.80	42.30	9.780
EQ	0	9099	THAI AGR		С	SET	3.12	3.12	0.00	U	0.00	0.00	0.00	0.00	0.00	0.00
EQ	0	AMZN	Amazon.c	com Inc.	•	NASD	2002.3800	2012.7100			0.10	2015.5100	2017.9800	0.10	4,204.38	2007.000
CFD DMA	0	WMI.SG	Wilmar In	tl		SGX	3.170	3.180			22.60	3.170	3.180	309.70	435.90	3.16
EQ	0	600	Hyflux		+	SGX	0.210	0.000	0.000	0.000	0.00	0.000	0.000	0.00	0.00	0.00
CFD	0	ASX.OI	Aust200 In	ndex A\$5 CFD	+	INDX	6316				0.00	6285	6288	0.00	0.00	631
CFD	0	BAL.AU	BELLAMY	S AUSTRALIA LTD	•	ASX	10.340	10.800			0.23	10.790	10.810	0.07	619.22	10.43
EQ	0	0044	Hong Kor	ng Aircraft Engineeri	n 🛧	SEHK	68.900	69.000			12.00	68.950	69.000	1.20	3.20	69.00
EQ	0	BTWZ	Hyflux 6%	6 PerCapSec#	+	SGX	0.500	0.000	0.000	0.000	0.00	0.000	0.000	0.00	0.00	0.00
EQ	0	7267	HONDA N	MOTOR CO LTD	+	TSE	3256.0	3232.0			0.00	0.000	0.000	0.00	881.80	3256.
EQ		N2H	Hyflux 6%	S CPS#	+	SGX	65.370	0.000	0.000	0.000	0.00	0.000	0.000	0.00	0.00	0.00
EQ	f	TP	CNMC Go	oldmine	+	SGX	0.245	0.000	0.000	0.000	30.00	0.240	0.245	54.00	0.00	0.00
CFD		EUSTX50.IX			+	INDX	3391.050	0.000		0.000	0.00	3390.560	3391.540	0.00	0.00	3384.55
CFD DMA	Ø	OCBS.SG	OCBC Bar	nk		SGX	11.250	11.270			16.00	11.260	11.270	1.50	264.50	11.25
EQ	0	TQ5	Frasers Pro	operty		SGX	1.670	1.670	0.000	0.000	2.30	1.660	1.670	22.80	0.30	1.67
EQ	0	F34	Wilmar In	tl		SGX	3.170	3.180			22.60	3.170	3.180	309.70	435.90	3.16
CFD DMA	0	UOB.SG	UOB		•	SGX	26.780	26.810			1.40	26.810	26.840	5.40	48.00	26.85
EQ	0	BN4	Keppel Co	orp		SGX	6.540	6.560			19.70	6.550	6.560	14.30	137.00	6.52
EQ	0	H17	Hi-P		•	SGX	1.000	1.020			182.00	1.010	1.020	193.80	282.30	1.01
CFD	0	UOB.SG	UOB			SGX	26.780	26.810			1.40	26.810	26.840	5.40	48.00	26.85
EQ	0	U11	UOB		•	SGX	26.780	26.810			1.40	26.810	26.840	5.40	48.00	26.850
CFD DMA	0	DBS.SG	DBS			SGX	24.950	25.000			5.70	24.980	25.000	3.00	1,021.10	24.960
CFD	0	0700.HK	TENCENT	HOLDINGS LTD	+	HKSE	332.800	329.200			0.90	329.200	329.800	0.10	955.29	329.20
CFD DMA	0	SGT.SG	SingTel		+	SGX	3.200	3.190			635.10	3.180	3.190	1,666.90	3,680.90	3.19

a. Select Watchlist group (Pro, **Top 30, World Indices, POEMS MY 2.0** imported Watchlists, Advance Filter)

- b. Dropdown menu to select Top 30 list by criteria
- c. Right-click to add/remove column fields
- d. Click and hold to rearrange columns
- e. Search for any counter and click to add to existing watchlist
- f. Stock Analytics for respective counter





### 3 Ways to Add Counters to your Watchlists

**1.** Right-click on counter in Price View and 'Add To Watchlist'. You can also hold shift to select multiple counters and add to watchlist at once

**2.** Drag any counter from Instrument Explorer into an open Watchlist. Once again, hold shift to select and drag multiple counters at once.

**3.** Search for any counter in the 'Search Instrument' bar and click to add to exisiting watchlist.

Instrument Explorer

### Watchlist General Settings

Font size - Set default font size: Normal, Medium or Large Columns list - Set default column arrangement and attributes



Watchlist Settings in Settings Menu

Chart View

Date :27.09.2016

Volume :2.552M

Price View and Watchlists | Chart View | Market Depth | Time and Sales | Trade Summary | News and Stock Analytics | Alerts | Market Streamer Insights

Indicators

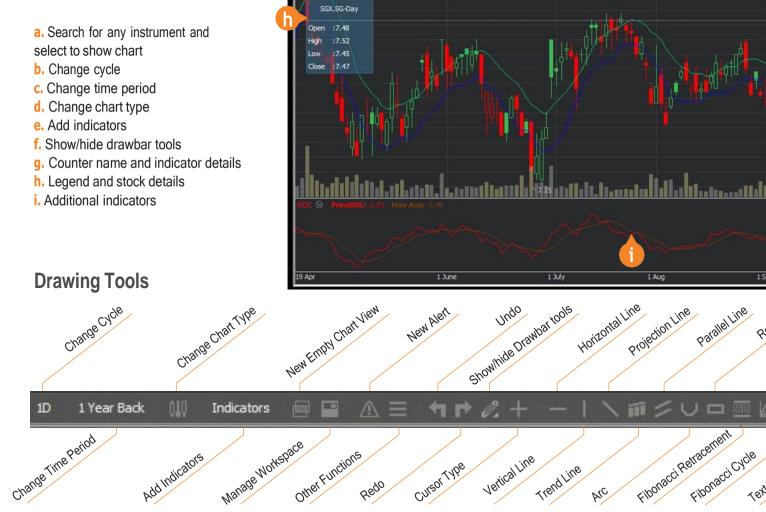
dary: 7.536

1 Year Back

g

# **Chart View**

Open single or multiple charts in a single window



Note: This document is restricted for use. Circulation and reproduction is strictly prohibited unless otherwise consented by Phillip Securities Pte Ltd (PSPL)'s authorised personnel.

20\_ X

8.05

7.8

7.45

GMT +8

UP ATTON

Erase

1 Sept

Text

Rectangle

FibonacciFan

DOWN Arrow

Fibonacci Arc

Erase All

Price View and Watchlists | Chart View | Market Depth | Time and Sales | Trade Summary | News and Stock Analytics | Alerts | Market Streamer | Insights

# **Chart View**

SGXMPXC.SG SGX MB ePW 160 104 New

DSGX Descartes Systems Group In New

SGMCWAM, SG\_SGX MB eCW16060\_New

SGMCWAN.SG SGX MB eCW 160 10 New

SGMCWAO.SG SGX MB eCW 160 10

SGXMPXD,SG SGX MB ePW 160105

SGXMPXE.SG SGX MB ePW 160601

HSGX HISTOGENICS CORP

Chart View

SGX.SG SGX

SOX

Open single or multiple charts in a single window

1D 1 Year Back

New

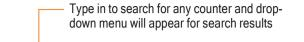
New

New

New

New

### Search to add/compare different charts



Compare

Compare

Compare

Compare

Compare

Compare

Compare

Compare

Compare

 Click on New to add a chart of the selected counter in the existing Chart View window

Click on Compare to add a counter into the existing chart for comparison.







Price View and Watchlists | Chart View | Market Depth | Time and Sales | Trade Summary | News and Stock Analytics | Alerts | Market Streamer | Insights

# **Market Depth**

View a total list of the available SGX/HKEx buy/sell prices in the queue

Market Depth	- SGX		× □_ ₪
Instrument		/	
🔯 SGX [SGX : S68	]	<b>C</b>	
BVOL	BUY	SELL	SVOL
22,700	7.110	7.120	2,700
29,200	7.100	7.130	66,200
13,900	7.090	7.140	42,400
3,300	7.080	7.150	29,300
10,500	7.070	7.160	46,900
700	7.020	7.170	1,300
3,000	7.000 <	7.180	6,500
2,000	6.990	7.190	14,500
17,200	6.980	7.200	19,400
40,000	6.970	7.220	14,900
5,000	6.960	7.230	17,000
8,100	6.950	7.250	6,500
1,100	6.930	7.260	500
3,500	6.920	7.270	42,600
1,500	6.910	7.300	100
3,100	6.900	7.320	42,900
1,000	6.880	7.420	1,000
3,500	6.870	7.600	12,000
8,000	6.860	7.690	5,000

\* SGX Market Depth and Hong Kong Exchange Live Price subscriptions are required for the respective markets

# Time and Sales

View time and sales data of specific counters

🗊 Time And	Sales - SGX		ĭ∂_□×
Instrument	Search Instrument		- Q
🔯 SGX (SGX	(: \$68]	a	
Updated Time	10:26:20 on 16 l	Feb 2016	
Day High	7.100	Day Low	6.980
Net Change	0.080	Last Done	7.100
Total Value	3,711,214	Total Volume (K)	) 527.50
Time	Price	Trade Size	Туре
10:23:43	7.090	200	Sell Down
10:23:43	7.090	200	Sell Down
10:23:43	7.090	200	Sell Down
10:23:43	7.090	200	Sell Down
10:23:43	7.090	600	Sell Down
10:23:43	7.090	200	Sell Down
10:23:39	7.100	100	Buy Up
10:22:49	7.090	800	Sell Down
10:22:41	7.100	100	Buy Up
10:22:41	7.100	300	Buy Up
10:22:41	7.100	100	Buy Up
10:22:41	7.100	600	Buy Up
10:22:41	7.100	200	Buy Up
10:22:41	7.100	100	Buy Up
10:22:41	7.100	100	Buy Up
10:22:41	7.100	100	Buy Up
10:22:41	7.100	100	Buy Up
10:22:40	7.100	900	Buy Up

a. Search for any counter to bring up its Time and Sales, you can also drag the counter from Price View / Instrument Explorer to Time and Sales

**b.** Selected counter's daily trade summary / information

 c. Click and hold to rearrange columns
 d. Double-click the price to open a new Trade Ticket with the selected price

Price View and Watchlists | Chart View | Market Depth | Time and Sales | Trade Summary | News and Stock Analytics | Alerts | Market Streamer | Insights

# **Trade Summary**

This summary shows the stock movement in terms of volume traded at different price levels

a. Search for any counter to bring up its Trade
Summary. You can also drag the counter from Price
View / Instrument Explorer to Trade Summary
b. Counter Trade Statistics

c. Volume and Price visualized in bar graph

**d.** Double-click on the price to open a new Trade Ticket with the selected price

Trade Sur	nmary - SGX				₫ <i>₽</i> _□×
Instrument	Search Instru				- q
📴 SGX (SG)	K : S68]				
Updated Time		on 17 Mar 2016			
Weighted AVG			7.837 Last Done F	Price	7.840
Spread / Price			0.001 AVG Trade		559
Price		Trade	Volume	Bid	Ask
7.780		1	600	600	0
7.790	)	5	600	600	0
7.810		7	1,600	500	0
7.820		120	83,100	30,600	13,500
7.830		798	373,500	249,500	121,600
7.835		1	50,000	0	0
7.840		1,174	608,600	146,100	462,400
7.850		143	118,600	6,900	111,700
7.860		57	54,700	24,800	29,900
7.870		4	1,600	0	1,600
Tota	i	2,310	1,292,900	459,600	740,700
6	<sup>608,600</sup>	Ask	ii Bid	Blocks	
3	804,300				
	0				
	7.7	80 7.790 7.810	7.820 7.830 7.835 7.	840 7.850 7.860 7.87	0

Price View and Watchlists | Chart View | Market Depth | Time and Sales | Trade Summary | News and Stock Analytics | Alerts | Market Streamer Insights

## **News**

Access market news from around the world with Factiva

#### Search for any news article by stock name or related words

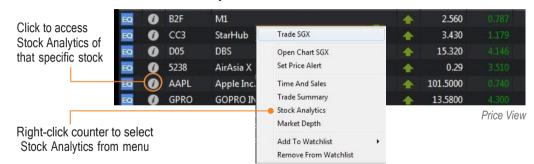
	lews		v – D
All H	leadlines		
Searc	h Company	•	÷
	06/10/2016	Want lower motor insurance policy? Allow NTUC Income to	The Straits Times
14:02	2 06/10/2016	Dow Jones Asia-Pacific Top Stories Sked for October 6	Dow Jones Institutional News
14:0	1 06/10/2016	WATCH: F1 Report - Malaysia GP	Dow Jones Institutional News
13:59	06/10/2016	WATCH: F1 Report - Malaysia GP	Dow Jones Institutional News
	06/10/2016	UOL-UIC joint venture buys en-bloc former HUDC estate Ra	The Straits Times
13:40	0 06/10/2016	New Mexico moves closer to slashing state agency funding	Associated Press Newswires
13:3:	1 06/10/2016	Chinese automaker Lifan unveils new model for Argentine n	Xinhua News Agency
13:29	06/10/2016	New Hope Group Co. Ltd. opens Australian headquarters	Xinhua News Agency
	06/10/2016	Swiber's application for judicial management approved by	The Straits Times
13:14	4 06/10/2016	Press Release: Fitch Assigns Jubilant Pharma's USD Notes F	Dow Jones Institutional News
13:02	2 06/10/2016	Oil Price Rebound Pushes up Singapore's Oil, Gas Stocks	Dow Jones Institutional News
	06/10/2016	FED:BOQ profit growth slows amid low rates	Australian Associated Press F
	06/10/2016	FED:Housing overvalued like most other assets	Australian Associated Press F
12:44	4 06/10/2016	Nomura Starts Coverage on SingPost With Buy Call Mark	Dow Jones Institutional News
12:42	2 06/10/2016	Malaysian AM Cash Market Prices for Palm Oil - October 6	Dow Jones Institutional News
12:40	0 06/10/2016	*S&PGRBulletin: Adani Trans Rtg Unaffected By Ac	Dow Jones Institutional News
	06/10/2016	Want lower motor insurance policy? Allow Income to track I	The Straits Times
	06/10/2016	FED:Drop in oil prices slashes trade deficit	Australian Associated Press F
12:32	2 06/10/2016	LPI Capital Bhd Malaysia 3rd-Quarter 2016 Earnings Summa	Dow Jones Institutional News
12:24	4 06/10/2016	Man convicted of 1971 murder seeking new trial	Associated Press Newswires
6			

## **Stock Analytics**

Phillip Stock Analytics gives you insights to listed companies' fundamental, valuations and operating performance

Search for Stock by name	Sourch	imited		Phillip Stock Analyl			
	Market: SGX   Industry: Financial / Commodity Market Operators			SG0 7.630 <sup>1</sup> 3G0 ▲ 0.5			
	Company Links - Corporate Heavy-Frate - Employment Opportunities - Executives - Financial Information Page - Investor Relations - News Releases - Products/Environ.			Business Summary Srogoore Exchange Limited is engaged in operating integrated securities exchange and enviro exchange in floregoes and related carring houses. The Company is engaged in providing services, sum as investment bulking, beauty maleguenet, provider of madagenet and connectivity environ. The Company graves through the service in the flore connectivity environ. The Company graves through the service in the flore flore through the service through the service through the service.			
	Basic Stock Information <sup>e</sup> Stock Data	Margin	Glossery	which is engaged in the provision of issuer services, securities trading and clearing, post trade services, membership and collateral management; Derivatives, which is engaged in the provisio derivatives trading and clearing services, membership and collateral management; Market Data			
	Market Capitalization (SGD imil)         8,133.7           Common Shares Outstanding (mil)         1,069.940           52 Week High (SGD) (30/03/2017)         7.82           52 Week High (SGD) (00/11/2016)         6.99	Gross Margin (TTM) (%) Operating Profit Margin (TTM) (%) Net Profit Margin (TTM) (%)	50.18 42.42	Connectivity, which is engaged in the provision of market data and connectivity services, and Corporate, which include: corporate activities. It offers a suite of derivatives products across Au equity indices, commodities and currencies.			
	52 Week Return (%) -0.91 Average Volume (mil) 1.702 Beta 0.8 Financial strength	Annual Dividend per share (SGD)	0.2800 3.69 3.69 88.23	Anemy Teorg, Philip Securities Research     28.4/g 217. Accumulate - Singapore Exchange Limited - Lower PY Derivatives Volume Weights on     Toping Grauth     Anemy Teorg, Philip Securities Research     21.4 Ane 2017. Neutral - Singapore Exchange Limited - High Costs and Low Tep Line Gravith May Dr     /III Year Heavits Down			
	Current Ratio 1.6 Quick Ratio Long Term Debt to Equity (%)		68.23	Technical Analysis			
	Total Deet to Equity (%) Interest Coverage Ratio (TTM) 147.5 Free Cash Flow to Firm (TTM) (SGD 'min) 210.5		23.99 23.99 7.87 0.9650 0.3164	SSEDury     Solution Courts     Solution Courts     Solution     Solution			

#### Access Stock Analytics from Price View / Watchlists



Price View and Watchlists | Chart View | Market Depth | Time and Sales | Trade Summary | News and Stock Analytics | Alerts | Market Streamer | Insights

## Alerts

Set Price Alerts according to your defined criteria

	Exchange			Trigger Once		Delay	Alert When	Current Value	Alert Via	Statu
EQ	SEHK	2322.HK	Noble Century Inv Holdir	Once	04 Mar 2016	15	Bid Price > = 6.5900	6.5800	Pro	Active
EQ	SGX	D05.SG	DBS	Once	08 Mar 2016		Ask Price <= 15.250	15.280	Pro	Active
EQ	SGX	BN4.SG	Keppel Corp	Multiple	18 Mar 2016		Ask Price <= 6.030	6.010	Pro	Active

a. Click to add new Price Alert
b. Update settings of existing Price Alerts
c. Remove existing Price Alerts
d. Search for counter by name or symbol to bring up selected counter's details



#### Set Price Alert from Watchlist

		SYMBOL			NAME		
EQ	0	B2F	M1				*
EQ	0	CC3	StarHub		Trade SGX		*
EQ	0	D05	DBS		Open Chart SGX		*
EQ	0	5238	AirAsia X	•	Set Price Alert		*
EQ	0	AAPL	Apple Inc.		Time And Sales		*
EQ Price	0 View	GPRO	GOPRO IN		Trade Summary Stock Analytics Market Depth		4
Alert set P	wind rice /	oen Price ow to Alert for counter			Add To Watchlist Remove From Watchlist	•	

Settings		>
Trade	Order Alert Price Alert	
Order Status	Display Alert When the Order is	
Watchlist	🗹 Done / Close 🔽 📢	
Alert	🖉 Rejected 🛛 📢	
Display	🗹 Amended 🛛 📢	
Keyboard Shortcuts	🗹 Withdrawn 🗹 🌗	
	Show Alert Message permanently  permanently	
	10 seconds 20 seconds 30 seconds	
	Reset to Defaults	Apply Cancel

Alert Settings in Settings Menu

**Order Alert** - Set which order status(s) would display alerts: Done, Rejected, Amended, Withdrawn

Price Alert - Set which price alert status(s) to be displayed in Price Alert View: ALL, Triggered, Active, Expired Show Alert Message - Set how long the alert message is displayed ed

## HOW TO MANAGE YOUR ACCOUNT

Account Management | Intraday Profit / Loss | Trading Limit

# Account Management

Review your account and other related information

## EQ

**a.** Outstanding Positions All your outstanding positions due for payment

**b.** Account Details Account ledger details

**c.** Scrip Positions For all accounts except Cash Trading accounts

**d.** This Month's Transactions All your transactions for the current month

**e.** Transactions History All your transactions for the past 1 year

f. Settled Positions for Current and Previous Month Lists down the outstanding positions successfully settled for the current and previous months

**g.** Online Forms Currently not available

Account Management	
Account Information	2
Outstanding Position	
Account Details	
Scrip Positions	
This Month's Transaction	
Transaction History	
Settled Positions for Cur/Pre Months	
Online Forms	
CFD Account Management	2
Outstanding Positions	
Trade Done (Intraday)	
Trade Done (Historical)	
Closed Position (Intraday)	
Closed Position (Historical)	
Account Details	
Transaction History	
CFD Account Opening	
CFD Risk Fact Sheet	



**h.** Outstanding Positions All outstanding CFD positions

**i. Trade Done (Intraday)** Details on CFD trades done within the current trading day

**j. Trade Done (Historical)** Details of CFD trades done in the past (Up to 6 months)

**k.** Closed Position (Intraday) Details on CFD positions closed within the current trading day

**I. Closed Position (Historical)** Details on CFD positions closed in the past (Up to 6 months)

**m.** Account Details Details on account ledger

m

n

0

D

**n. Transaction History** All account transactions (Up to 6 months)

**o.** CFD Account Opening Application form for the activation of the CFD Trading Facility

**p.** CFD Risk Fact Sheet Risk Fact Sheet for CFDs to be read through and acknowledged by CFD Account Holders

a

b

c d e

g

## HOW TO MANAGE YOUR ACCOUNT

Account Management | Intraday Profit / Loss | Trading Limit

# Intraday Profit / Loss

See how well your portfolio is performing real-time

#### a. Open Profit/Loss

Shows the real time intraday open position and its profit/loss

### **b.** Close Profit/Loss

Shows the profit/loss of intraday closed or liquidated positions



# **Trading Limit**

View available buy/sell limits and balance



### **Definitions**

**1.** Stock Name – The name of the counter that have been bought or sold

2. Status - Buy/Sell action

**3.** Executed Qty – The quantity that has been bought or sold for that counter. Sell outstanding trades will be displayed as negative quantity. Buy outstanding trades will be displayed as positive quantity

**4.** Avg. Price – The average price will be calculated if there are multiple trades executed at different prices

5. Market Last Done – The real time market last done price

**6.** Exg Rate – Current exchange rate of the currency settled

**7.** Open P/L – Shows your profit/loss for the current day. Which includes all open positions

To refresh the amounts

Workspaces and Tabs | Windows and Multi-Screen | Settings | Themes and Languages | Keyboard Shortcuts

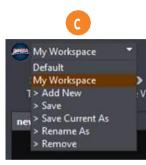
# Workspaces and Tabs

### Workspace

A workspace is a collection of tabs. You can use the preset workspaces, modify them or create your own. In a workspace, you are not limited by the number of tabs you want.







#### a. Selecting a Workspace

- Click on the workspace dropdown (see top left corner of the platform)
- Click on a preset workspace name or any previously added custom workspaces

#### **b.** Creating a New Workspace

- Click on the Workspace dropdown
- Click on > Add New. The dropdown will change into a text field
- Type in the name of your new workspace and press Enter

## **c.** Saving/Duplicating/Renaming/Removing a Custom Workspace

- Select and load a custom workspace
- Click on the corresponding action item on the list (after the workspace names)

\*Changes made in the default workspace are not saved and will not be reflected upon re-login to the platform

### Tab

A tab is a container of windows. When you add a new tab, it is initially empty. You can then place and arrange as many windows inside a tab. Tabs can be added, deleted, renamed or rearranged.

#### My Workspace 0 oct 0 =n Trade Order Price View Chart View Instrument Market Tra Time And Status Explorer Depth Sales Sumr newTab1 × newTab2 × newTab3 × newTab4 × ۲ Double/right-click to rename, To add a new tab. right-click to delete watchlist click here or click on X

#### Adding a Tab

Click on the + button found after the last tab

#### **Removing a Tab**

Click on the x button found in the tab header

#### **Rearranging Tabs**

Hold click and drag the tab header to the left or right

Workspaces and Tabs | Windows and Multi-Screen | Settings | Themes and Languages | Keyboard Shortcuts

# Windows and Multi-Screen

#### Window

A window is any one of the modules that you can find in the Main Navigation Toolbar, each with specific functions and properties. Some windows can only be added once per tab, others can have several copies.

#### Adding a window inside a tab

- Click on your preferred tab
- Click on your preferred window from the Main Navigation
   Toolbar

#### **Rearranging windows**

 Hold click and drag the window header part and place drop anywhere the tab container space. Windows can overlap one another

#### Removing a Window

• Click on the x button found in the window header top-right corner



### **Multi-Screen Support**

To fully utilize the capabilites of POEMS Pro, we would recommend using the platform with 3 additional screens.

**Detaching Individual Windows** 



Click to detach window and drag out of the application or/and into another screen

### Linking Individual Windows

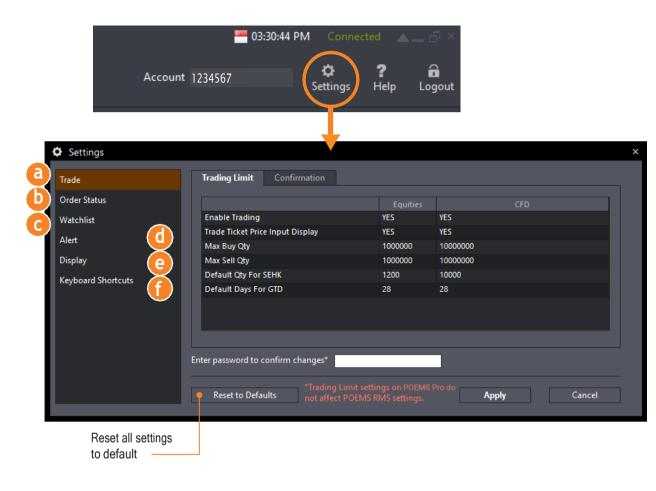


Click to link Trade and ChartView modules to PriceView. All linked windows will show the same counter details with just one click on the counter

Workspaces and Tabs | Windows and Multi-Screen | Settings | Themes and Languages | Keyboard Shortcuts

# **Settings**

POEMS Pro allows you to modify particular window settings and functionality to empower your trading



#### a. Trade Settings

See How To Trade > Trade Settings to know more information about what each item means

#### **b.** Order Status Settings

See How To Trade > Order Status to know more information about what each item means

#### **C.** Watchlist Settings

See How To Monitor the Market > Watchlist to know more information about what each item means

### d. Alert Settings

See How To Monitor the Market > Alert to know more information about what each item means

### e. Display Settings

See Themes and Languages to know more information about what each item means

### f. Keyboard Shortcuts

See Keyboard Shortcuts to know more information about what each item means

Workspaces and Tabs | Windows and Multi-Screen | Settings | Themes and Languages | Keyboard Shortcuts

# Themes and Languages

Further customize the platform according to your personal preferences with Themes and Languages

Settings			×
Trade Order Status Watchlist Alert Display Keyboard Shortcuts			
	Reset to Defaults	Apply	Cancel



### **Display Settings**

- a. Choose preferred language
- b. Select from 3 different themes, Midnight Black, Classic Blue and Patina Gray
- c. Choose to display World Clock at the top menu bar
- d. Choose to hide main navigation menu icons
- e. Choose to display No. of Orders in Market Depth
- f. Choose to display No. of Orders in OB Trader

Workspaces and Tabs | Windows and Multi-Screen | Settings | Themes and Languages | Keyboard Shortcuts

# **Keyboard Shortcuts**

Keyboard Shortcuts enables you to fill up trade tickets and send in your orders with greater ease and convenience

#### To enable Keyboard Shortcuts

- Go to Settings > Select 'Keyboard Shortcuts' from the main menu (left side)
- Check the 'Enable Keyboard Shortcut Keys' box at the top
- Enter your password to confirm

Settings		
Trade	🖵 Enable Keyboard Shortcut Keys	
Order Status	Function	Key
Watchlist	General	
watchlist	Close window	ESC
Alert	Open Trade for Buy	F5 or +
Display	Open Trade for Sell	F9 or -
	Within Trade	
Keyboard Shortcuts	Set focus on Qty	Home
	Set focus on Price	End
	Cycle through the fields	Tab
	Submit order when focused	Enter
	Enter password to confirm changes*	

General (Default)		
Close Window	ESC	
Open Trade for Buy	F5 or +	
Open Trade for Sell	F9 or -	

Within Trade (Default)				
Set focus on Qty	Home			
Set focus on Price	End			
Cycle through the fields	Tab			
Submit order when focused	Enter			
Toggle to Buy	F5 or +			
Toggle to Sell	F9 or -			

#### \*Shortcut buttons can be changed in the settings

### How to launch a ticket from the Watchlist & submit a trade with Keyboard Shortcuts

0	Price	/iew		
0	Pro	. 0	TOP30 🇮 🔵 World Indices 👔 🔵	
		SYMBOL	NAME	After you
CFO	0	1466.HK	Affluent Partners	7 1101 900
EQ	0	6502	Toshiba	a counter
EQ	0	JNUG	Direxion Jr Gold Miners Bull 3X	a obuiitoi
EQ	0		Genting Sing	Watchlist.
EQ	0	000501	Wuhan Department Store Group Co Ltd	· · · ·
EQ	0	000100	TCL Corp	<b>plus `+'</b> c
EQ	0	601988	Bank of China Ltd	•
EQ	0	0005	HSBC Holdings plc	sign on y
EQ	0	HSBC	HSBC	
EQ	0	0700	Tencent Holdings Ltd	to launch
EQ	0	CJLU	NetLink NBN Tr	II
EQ	0	M44U	Mapletree Log Tr	or sell tra
EQ	0	RCU	Revez	
CFD	0	SXPB.SG	SingHaiyi Group	respecti
EQ	0	1292	GLOW ENERGY PUBLIC COMPAN (GLOW)	
EQ	0		UOB	
CFD	0	NDX.X	US Tech 100 Index USD5 CED	

1	5
After you click on a counter on the Watchlist, press the <b>plus '+'</b> or <b>minus '-'</b> sign on your keyboard to launch a buy or sell trade ticket respectively	7.950 BUY SELL imit Order * GD - Singapore ay * 19 Jul 2019 tions + Sul

			⊠ <i>0</i> <b>0 −</b> ×	
			• <u>Q</u>	
<b>7.950</b> %	<b>7.950</b> Bid		<b>7.960</b> Ask	
BUY 🔵 SELL 🔵				
nit Order 🔹 🔻	Shares		200 -	
D - Singapore	Limit Price	SGD	7.950 🗘	
🝸 19 Jul 2019	Gross Value		1,590.00	
ons 🕨				
Su	bmit			

Then, enter the quantity you wish to trade, and press the **'Tab'** key to move to the price field.

Once you have ensured that the correct price is entered, press the **'Tab'** key again to move the focus to the Submit button. When you see a dotted box on the Submit button, press the **'Enter'** key and your order will be submitted.

Submit

8882028 FO: 568.5G-SGX Day 19 Jul 201 OK Cancel

Should you have had your order confirmation box enabled, you will have to press **`Enter'** once more to complete the trade submission.